

A35233-

| base | nu | m | h. |
|------|----|---|----|
|      |    |   |    |

Temperature (Diamond)

1.To build a product code in our configurator select the specify button on the base model # product page

2. To build a manual product code on this datasheet choose from the options listed below in blue font and add the suffix to the base model #

### GENERAL

Series: Bioniq Subseries: Bioniq Round Adjustable Brand: Prolicht Division: Architectural Mounting Type: Recessed Mounting Location: Ceiling

Subcategory: Downlight **PHYSICAL** Shape: Round Diameter (mm): 139 Diameter (in): 5 1/2 Height (mm): 137 Height (in): 5 \(^{3}\){ Ceiling Thickness (mm): 10 / 12.5 / 15 Ceiling Thickness (in): 3/8 or 1/2 or 9/16 Min. Recessing Depth (mm): 150 Min. Recessing Depth (in): 5 %Light Distribution: Adjustable / Downlight Weight (kg): 0.805 Weight (lbs): 1.77

Fixture Finish: SSR / BKV / CWI / CRY / HAB / LAG / UFT / ITA / RUA / RUR / MIC / FTG / MYG / TWT / LOD / PUS / FRO / FUP / KIA / POP / BLS / SPG / MEY / GOH / GUM / CHC / COM / ABZ / JAG / OBR / MOS / ROR

Fixture Material: Aluminum Die Cast Cut-out Measurements: 130mm / 5 1/8"

### **ELECTRICAL**

Lamp Type: LED (Zhaga Standard)

Input Wattage (W): 13.2 / 16.5 Total Output Wattage (W): 12 / 14

Dimming: Tri-Mode (Non-Dimming and Phase Dimming (120Vac only) and 0-10V Dimming)

Driver Included: No

Driver Location: Recessed Housing

Driver Type: Constant Current - Universal

Driver Class: Class 2

Housing: See components

Input Voltage (V): 120 - 277

Constant Current (MA): 350

Number of LEDs: 1

Color Temperature (°K): 2700 / 3000 / 3500 / 4000

Max. Delivered Lumen (lm): 870 / 970 / 1039 / 1060

Nominal Lumen (lm): 960 / 1070 / 1156 / 1180

CRI: >90 CRI

Efficiency (%): 0.905

Lamp Life (hrs): 50000

## OPTICAL

Reflector°: 10

Optic°: Lens Pack - No Lens

Adjustability: Rotational 355°; Tilt 30°

## **RATINGS AND CERTIFICATIONS**

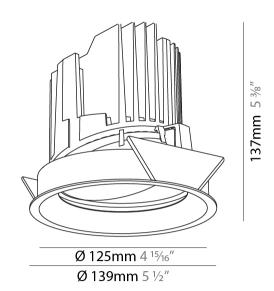
Certified By: CSA Certified to UL and CSA Standards

IP rating: IP20

Zaneen Group Inc. © 2024, T 1800-388-3382, F 416-247-9319, www.zaneen.com

**PROJECT** TYPE SPECIFIER QUANTITY DATE













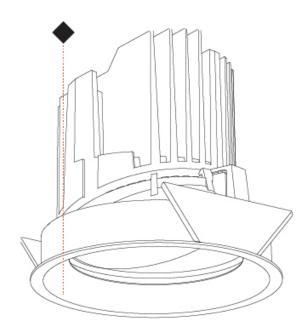






A35233-

| PROJECT   |  |  |  |
|-----------|--|--|--|
| TYPE      |  |  |  |
| SPECIFIER |  |  |  |
| QUANTITY  |  |  |  |
| DATE      |  |  |  |







## A35236-

base number

Temperature (Diamond)

1.To build a product code in our configurator select the specify button on the base model # product page

2. To build a manual product code on this datasheet choose from the options listed below in blue font and add the suffix to the base model #

### GENERAL

Series: Bioniq Subseries: Bioniq Round Adjustable Brand: Prolicht Division: Architectural Mounting Type: Recessed Mounting Location: Ceiling Subcategory: Downlight

**PHYSICAL** Shape: Round Diameter (mm): 107 Diameter (in): 4 1/16 Height (mm): 112 Height (in): 4 1/16 Ceiling Thickness (mm): 10 / 12.5 / 15 Ceiling Thickness (in): 3/8 or 1/2 or 9/16 Min. Recessing Depth (mm): 130 Min. Recessing Depth (in):  $5\frac{1}{8}$ Light Distribution: Adjustable / Downlight Weight (kg): 0.47 Weight (lbs): 1.04

Fixture Finish: SSR / BKV / CWI / CRY / HAB / LAG / UFT / ITA / RUA / RUR / MIC / FTG / MYG / TWT / LOD / PUS / FRO / FUP / KIA / POP / BLS / SPG / MEY / GOH / GUM / CHC / COM / ABZ / JAG / OBR / MOS / ROR

Fixture Material: Aluminum Die Cast Cut-out Measurements: 98mm / 3 7/8"

### **ELECTRICAL**

Lamp Type: LED (Zhaga Standard) Input Wattage (W): 13.2 / 16.5 Total Output Wattage (W): 12 / 15 Dimming: Tri-Mode (Non-Dimming and Phase Dimming (120Vac only) and 0-10V Dimming) Driver Included: No Driver Location: Recessed Housing Driver Type: Constant Current - Universal

Driver Class: Class 2 Housing: See components Input Voltage (V): 120 - 277 Constant Current (MA): 350

Number of LEDs: 1

Color Temperature (°K): 2700 / 3000 / 3500 / 4000 Max. Delivered Lumen (lm): 790 / 880 / 951 / 970 Nominal Lumen (lm): 960 / 1070 / 1156 / 1180 CRI: >90 CRI Efficiency (%): 0.885 Lamp Life (hrs): 50000

### OPTICAL

Reflector°: 10 Optic°: Lens Pack - No Lens Adjustability: Rotational 355°; Tilt 30°

## **RATINGS AND CERTIFICATIONS**

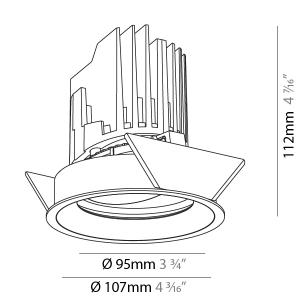
Certified By: Certified for North American Standards

IP rating: IP20

TYPE SPECIFIER QUANTITY DATE



**PROJECT** 















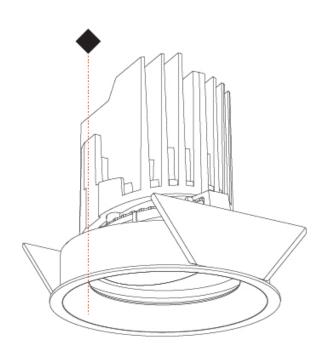






A35236-

| PROJECT   |   |
|-----------|---|
| ТҮРЕ      |   |
| SPECIFIER | _ |
| QUANTITY  | _ |
| DATE      |   |







## **BIONIQ**

| PROJECT   |  |
|-----------|--|
| ТҮРЕ      |  |
| SPECIFIER |  |
| QUANTITY  |  |
| DATE      |  |

### **Fixture Finish**



Digital: Not all screens are calibrated the same, and therefore, colors will appear differently betwee Physical: When texture is involved, there will be variations in color, character and tone within a pro



and between product families.



## **BIONIQ**

| PROJECT   |  |  |
|-----------|--|--|
| TYPE      |  |  |
| SPECIFIER |  |  |
| QUANTITY  |  |  |
| DATE      |  |  |

## **LEGEND**

| F v I         |  |            |   |                  |  |
|---------------|--|------------|---|------------------|--|
| <u></u>       | floor-mounted  | ¥          | pivotable   | ⊛                | special LED (upon request) RGB, RGBW, tunable,<br>gold+, meat+, art+, fashion+                 |
| 7             | wall and ceiling: recessed and surface mounted               | C          | rotating  | 0                | warm dim / natural dimming LED   |
| $\uparrow$    | ceiling-mounted and wall-mounted                             | Œ          | illuminate tilted   | 0                | rechargeable battery powered   |
| $\rightarrow$ | wall-mounted   | I          | color of suspension cable                                       |                  | fixture with natural vivid LED (upon request)  |
| Y             | omni-directional light distribution                          | <b>+</b>   | length of suspension cable                                      | CRI              | color rendering index  |
|               | direct light distribution                                    |            | reflector degree selection                                      | (K)              | color temperature  |
|               | direct/indirect light distribution                           | s s        | super spot  | LM               | lumen (luminous flux)  |
| Y             | indirect light distribution                                  | *          | lens  | ₩)               | efficacy (lumens per watt)   |
|               | asymmetric light distribution                                | 8          | lens pack   | UGR              | Unified Glare Rating (UGR) range from 5-40   |
| A             | aura light distribution                                      | 0          | shine ring  | *                | marine grade (AISI 316 stainless steel)  |
| R             | round wall or ceiling cut-out                                | 0          | integrated shine ring with diffuser                             | 30               | walk on  |
| Z)            | square wall or ceiling cut-out                               |            | free individual colors 01-29                                    | <b>②</b>         | drive on   |
| 4             | the supplied jig specifies the cutout dimensions             | Ċ          | individual colors: 00 (free of charge), 01-25 (extra<br>charge) | DSC              | Dark Sky Compliance  |
| <b>□</b> *,*  | minimum distance (meters) lamp - object                      | •          | luminaire part to be colored (F1)                               | Ġ                | Americans with Disabilities Act (less than 4" off the wall located between 27"-84" from floor) |
| $\hat{\pm}$   | recessed depth   |            | luminaire part to be colored (F2)                               |                  | lamp protected against explosion   |
| 1             | ceiling thickness in mm                                      |            | luminaire part to be colored (F3)                               |                  | blown glass using traditional methods by master glass blower                                   |
| 1             | ceiling thickness selection                                  |            | luminaire part to be colored (F4)                               | <b>●</b> ⑨       | 100  |
|               | dimmable DP (phase), DV (0-10V), DD (dali), DS (step-dim)    |            | luminaire part to be colored (F5)                               |                  | protection class I, protection insulation  |
| <u>چې</u>     | included or excluded LED driver/transformer/<br>control gear | •          | color of 3-circuit adaptor                                      |                  | protection class II, protection insulation   |
| 8             | separately switchable  | $\odot$    | indirect diffuser   |                  | ETL Certified to UL and CSA Standards  |
| <b>9</b>      | sensor   | O          | direct diffuser   | շ <b>(</b> Մ) սո | UL Certified to UL and CSA Standards   |
|               | remote control   | <b>(3)</b> | ball-proof (upon request)                                       | <b>(II</b> )     | CSA Certified to UL and CSA Standards  |
| J             | available upon request                                       | 0          | accessory   | <b>(Z</b> )      | Certified for North American Standards   |

## **IP RATING**

| IP20 | protected against ingress of solid bodies greater than 12.5mm (finger)  |
|------|---|
| IP33 | protected against ingress of solid bodies greater than 2.5mm<br>protected against sprays of water up to 60 degrees from the vertical (rain)   |
| IP40 | protected against ingress of solid bodies greater than 1mm (wire) no protection against the ingress of moisture                               |
| IP43 | protected against ingress of solid bodies greater than 1mm (wire) protected against sprays of water up to 60 degrees from the vertical (rain) |
| IP44 | protected against ingress of solid bodies greater than 1mm (wire) protected against water splashed from all directions                        |
| IP54 | protected against limited ingress of dust (wet rooms/covered outdoor areas) protected against water splashed from all directions              |
| IP65 | protected against ingress of dust protected against jets of water   |
| IP66 | protected against ingress of dust<br>protected against powerful jets of water or heavy seas   |
| IP67 | protected against ingress of dust<br>protected against immersion of water between 15cm - 1m for 30 minutes                                    |
| IP68 | protected against ingress of dust protected against immersion of water under pressure for long periods  |

## **IK RATING**

above the surface)

above the surface)

| IK03 | protected against 0.35 joules impact (equivalent to 0.25kg mass dropped from 140mm above the surface) |
|------|---|
| IK04 | protected against 0.5 joules impact (equivalent to 0.25kg mass dropped from 200mm above the surface)  |
| IK05 | protected against 0.7 joules impact (equivalent to 0.25kg mass dropped from 280mm above the surface)  |
| IK06 | protected against 1 joules impact (equivalent to 0.25kg mass dropped from 400mm above the surface)    |
| IK07 | protected against 2 joules impact (equivalent to 0.5kg mass dropped from 400mm above the surface)     |
| IKOB | protected against 5 joules impact (equivalent to 1.7kg mass dropped from 300mm above the surface)     |
| IK09 | protected against 10 joules impact (equivalent to 5.0kg mass dropped from 200mm above the surface)    |
| IK10 | protected against 20 joules impact (equivalent to 5.0kg mass dropped from 400mm above the surface) $$ |

protected against 0.14 joules impact (equivalent to 0.25kg mass dropped from 56mm

protected against 0.2 joules impact (equivalent to 0.25kg mass dropped from 80mm